CONTESTANT NUMBER:

FOR GRADER USE ONLY Score Test Below:
Initials
Initials
Papers contending to place:

Initials_



University Interscholastic League A+ Maps/Graphs/Charts Contest • Answer Sheet

Write your contestant number in the upper right corner, and circle your grade below.


Circle Grade Level: 5 6 7 8

1. A	В	C	D	26.	T	\mathbf{F}		51. A	В	C	D
2. A	В	C	D	27.	T	\mathbf{F}		52. A	В	C	D
3. A	В	C	D	28.	T	\mathbf{F}		53. A	В	C	D
4. A	В	C	D	29.	T	\mathbf{F}		54. A	В	C	D
5. A	В	C	D	30.	T	\mathbf{F}		55. A	В	C	D
6. A	В	C	D	31. A	В	C	D	56. A	В	C	D
7. A	В	C	D	32. A	В	C	D	57. A	В	C	D
8. A	В	C	D	33. A	В	C	D	58. A	В	\mathbf{C}	D
9. A	В	CS	ADMP	34. A	FBC'	TCA	MD	X 59.A	В	C	D
10. A	В	C	D	35. A	В	C	D	60. A	В	C	D
11. A	В	C	D	36. A	В	C	D	61. A	В	C	D
12. A	В	C	D	37. A	В	C	D	62. A	В	C	D
13. A	В	C	D	38. A	В	C	D	63. A	В	C	D
14. A	В	\mathbf{C}	D	39. A	В	C	D	64. A	В	C	D
15. A	В	C	D	40. A	В	C	D	65. A	В	C	D
16. A	В	\mathbf{C}	D	41.	T	\mathbf{F}		66. A	В	C	D
17. A	В	\mathbf{C}	D	42.	T	\mathbf{F}		67. A	В	C	D
18. A	В	C	D	43.	T	\mathbf{F}		68. A	В	C	D
19. A	В	\mathbf{C}	D	44.	T	\mathbf{F}		69. A	В	C	D
20. A	В	C	D	45.	T	F		70. A	В	C	D
21. A	В	\mathbf{C}	D	46. A	В	C	D	71.	T	\mathbf{F}	
22. A	В	C	D	47. A	В	C	D	72.	T	\mathbf{F}	
23. A	В	C	D	48. A	В	C	D	73.	T	\mathbf{F}	
24. A	В	C	D	49. A	В	C	D	74.	T	\mathbf{F}	
25. A	В	C	D	50. A	В	C	D	75.	T	\mathbf{F}	

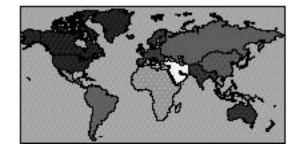
FALL/WINTER DISTRICT 2018-2019

A+ ACADEMICS





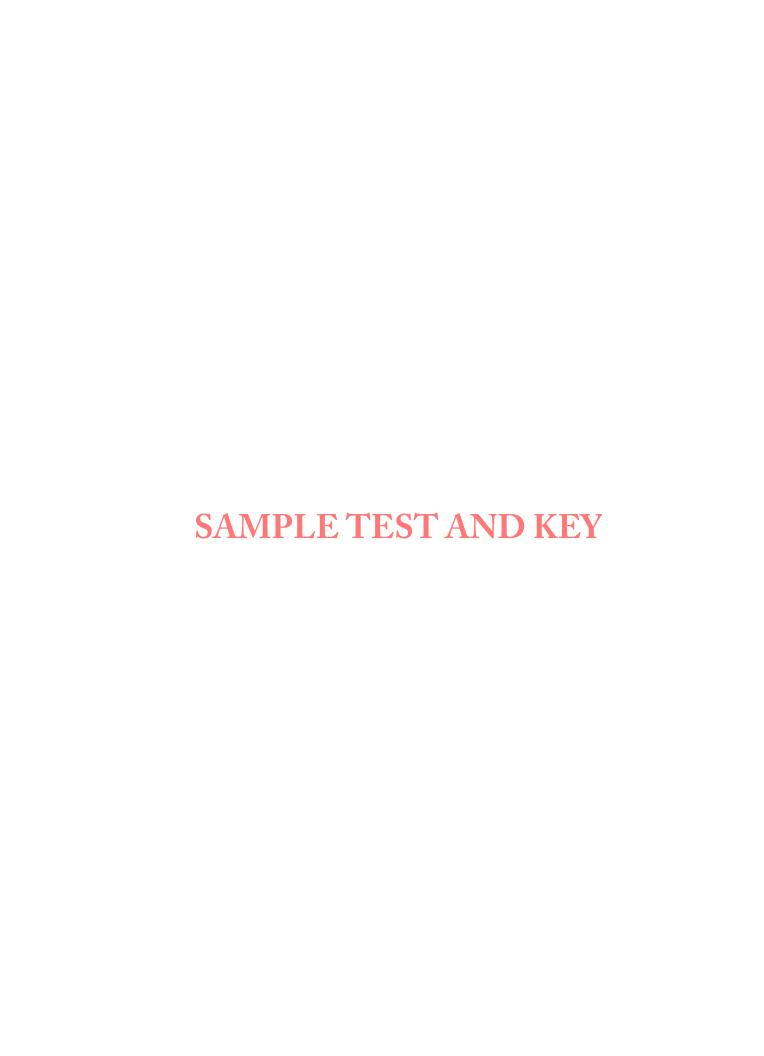




Maps, Graphs & Charts

grades 7 & 8

DO NOT OPEN TEST UNTIL TOLD TO DO SO



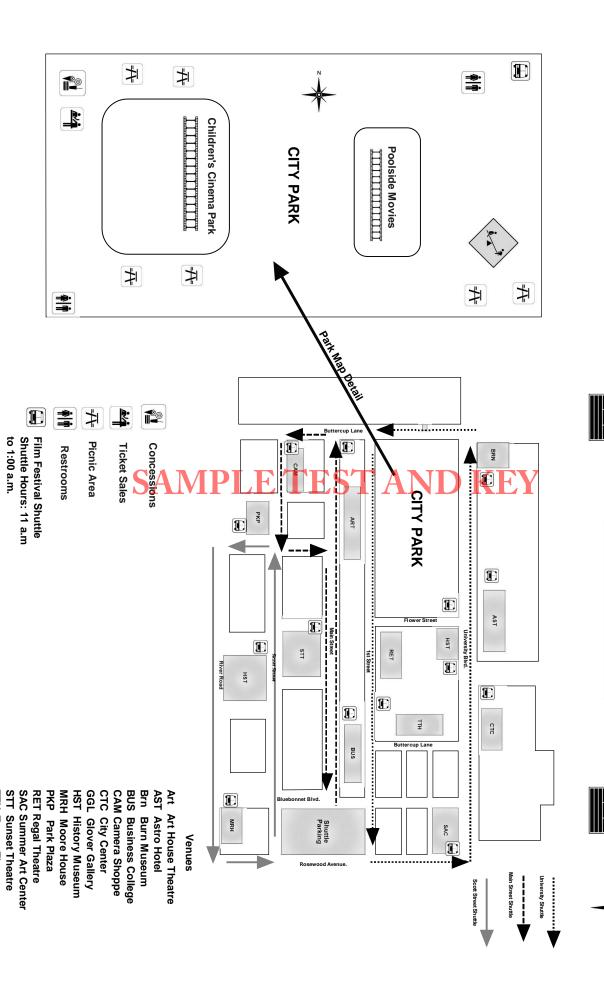
1.	The International Date Line runs through what
	body of water?

- a. Atlantic Ocean
- b. Arctic Ocean
- c. Indian Ocean
- d. Pacific Ocean
- 2. The Arabian Peninsula is mainly made up of what type of land cover?
 - a. cropland
 - b. grassland
 - c. semidesert and desert
 - d. tundra
- 3. Which of the following countries is not a leader in oil exports?
 - a. China
- c. Iraq
- b. Saudi Arabia
- d. Russia
- 4. The world's coldest continually inhabited settlement is in what country?
 - a. Antarctica
 - b. China
 - c. Iceland d. Russia

SAMPLE TEST AN

- 5. Which of the following cities is not on the Yangtze River?
 - a. Chongqing
 - b. Hong Kong
 - c. Nanjing
 - d. Wuhan
- 6. The Persian Gulf lies between Saudi Arabia and what country?
 - a. Iran
 - b. Iraq
 - c. Oman
 - d. Yemen
- 7. What is the region's most densely populated country?
 - a. Indonesia
 - b. Malaysia
 - c. Japan
 - d. Singapore

- 8. The highest peak on the continent is in what country?
 - a. Japan
 - b. Nepal
 - c. Russia
 - d. India
- 9. Buddhism is a predominant belief in which of the following
 - a. China
 - b. India
 - c. Philippines
 - d. Thailand
- 10. Spratly Island is a territory of what country?
 - a. Japan
- c. Turkey
- b. Russia
- D. Disputed
- 11. Which of the following is the largest urban area in Asia?
 - a. Muscat, Oman
 - b. Tokyo, Japan
 - c. New Delhi, India
 - d. Bangkok, Thailand
- 12. Mount Everest is...
 - a. sinking about 5 millimeters per year
 - b. sinking about 2 millimeters per year
 - c. growing about 5 millimeters per year
 - d. growing about 2 millimeters per year
- 13. Tundra can be found in which of the following countries?
 - a. South Korea
- c. Iran
- b. Russia
- d. Taiwan
- 14. Which of the following cities in Uzbekistan is the largest?
 - a. Jizzakh
- c. Tashkent
- b. Muynak
- d. Samargand
- 15. Which country's capital is closest to the equator?
 - a. Philippines
 - b. Maldives
 - c. Taiwan
 - d. Yemen



Star City Summer Film Festival

to 1:00 a.m.

TTH Torres Theatre

Star City Summer Film Festival

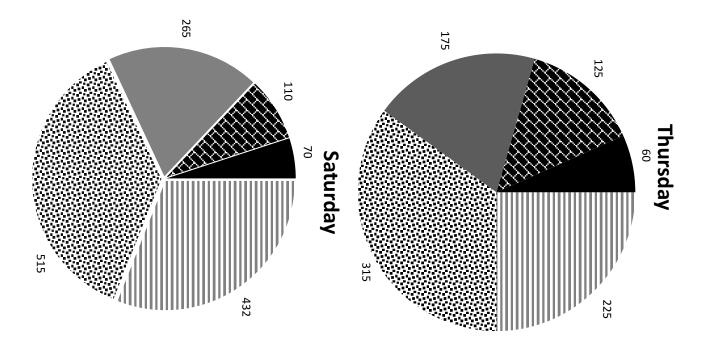
- 16. One inch equals how many miles on the map?
 - a. 0.25
 - b. 0.50
 - c. 1.0
 - d. not indicated
- 17. How many bus stops are indicated on the map?
 - a. 12
 - b. 13
 - c. 14
 - d. 15
- 18. How many hours do the shuttles run in a 24-hour period?
 - a. 1 hour
 - b. 12 hours
 - c. 13 hours
 - d. 14 hours
- 19. What do the dotted lines represent?
 - a. University Shuttle
 - b. Main Street Shuttle
 - c. Scott Street Shuttle VPLE TEST
 - d. Streets
- 20. Which shuttle runs the furthest south?
 - a. University Shuttle
 - b. Main Street Shuttle
 - c. Scott Street Shuttle
 - d. Buttercup Lane
- 21. How many restrooms are indicated on the insert?
 - a. 0
 - b. 1
 - c. 2
 - d. 3

- 22. Which shuttle services Park Plaza?
 - a. University Shuttle
 - b. Main Street Shuttle
 - c. Scott Street Shuttle
 - d. None
- 23. When boarding the University Shuttle at the shuttle parking area, which of the following stops would mean the longest ride?
 - a. Burn Museum
 - b. Camera Shoppe
 - c. History Museum
 - d. City Center
- 24. Ticket sales can be found in what corner of the park?
 - a. northwest
 - b. northeast
 - c. southwest
 - d. southeast
- 25. Which of the following venues is the furthest east?
 - a. Business College
 - b. Moore Housec. Sunset Theatre
 - d. Torres Theatre

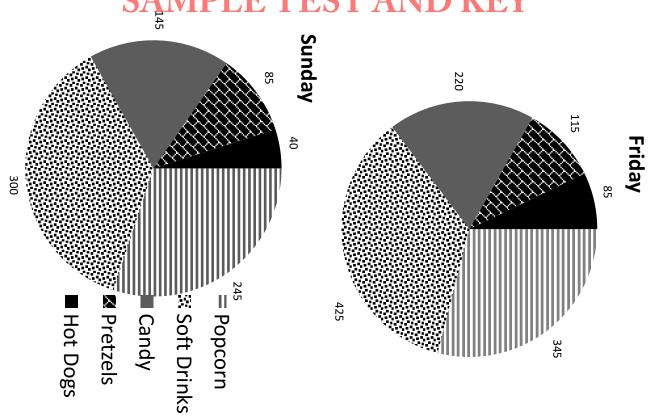
TRUE/FALSE

- 26. The Main Street Shuttle runs north to south on Buttercup Lane.
- 27. The area for Poolside Movies is just south of Regal Theatre.
- 28. Each shuttle services the same number of venues.
- 29. There are two picnic areas just west of Children's Cinema Park.
- 30. The Summer Art Center and Astro Hotel are serviced by the same shuttle.

Torres Theatre: Concession Unit Sales







Torres Theatre: Concession Unit Sales

- 31. How much time is represented on the graph?
 - a. 4 days
 - b. 5 days
 - c. 4 weeks
 - d. 5 weeks
- 32. What do the solid grey areas represent?
 - a. Saturday
 - b. candy
 - c. Sunday
 - d. Popcorn
- 33. Which item had the highest number of sales on Sunday?
 - a. popcorn
 - b. candy
 - c. pretzels
 - d. soft drinks
- 34. How many times did soft drinks outsell popcorn?
 - a. 1
 - b. 2
 - c. 3
 - d. 4
- 35. Which of the following items had the highest sales in a single day?


SAMPLE TEST

- a. popcorn
- b. candy
- c. pretzels
- d. hot dogs
- 36. What day had the lowest amount of sales for soft drinks?
 - a. Thursday
 - b. Friday
 - c. Saturday
 - d. Sunday

- 37. How many days did the number of pretzels sold drop below 100?
 - a. 1
 - b. 2
 - c. 3
 - d. 4
- 38. Which item made the most money for the theatre?
 - a. soft drinks
 - b. popcorn
 - c. candy
 - d. not indicated on the chart
- 39. Which item has the biggest difference between its highest and lowest number of daily sales?
 - a. popcorn
 - b. candy
 - c. pretzels
 - d. hot dogs
- 40. What day had the highest number of sales for all items combined?
 - a. Thursday
 - b. Friday
 - c. Saturday
 - d. Sunday

TRUE/FALSE

- 41. The sales of popcorn and soft drinks peaked on the same day.
- 42. Soft drinks sell twice as well as candy on every day.
- 43. Friday saw the highest number of sales for three items.
- 44. Pretzels had the highest percentage of total sales for Thursday out of all the concession items.
- 45. Popcorn accounted for 25% of total sales on Thursday.



Australia & Oceania

- 46. Which of the following countries does Australia import the most from?
 - a. United States
 - b. European Union
 - c. Japan
 - d. South Korea
- 47. On the political relief map, one cm equals how many kilometers?
 - a. 400
 - b. 632
 - c. 750
 - d. 1000
- 48. On the political relief map, multi-colored lines in the ocean represent what?
 - a. ocean currents
 - b. continental boundaries
 - c. groups of islands with the same government
 - d. areas of dispute
- 49. What is the vertical exaggeration on the cross section of the elevation map?
 - a. 78 to 1
 - b. 24 to 1
 - c. 470 to 1
 - d. 278 to 1
- 50. The outback covers what percentage of Australia?
 - a. 20

c. 60

b. 40

d. 80

- 51. Which natural resource can be found in New Zealand?
 - a. coal
 - b. gold
 - c. lead
 - d. tin
- 52. Which of the following indigenous people settled in Hawaii?
 - a. Aborigines
 - b. Melanesians
 - c. Micronesians
 - d. Polynesians

- 53. The ethnic composition of New Zealand is mostly what?
 - a. Asian

c. Maori

b. European

d. Polynesian

- 54. Suva is the capital of what country?
 - a. Fiji

c. Palau

b. Kiribati

d. Vanuatu

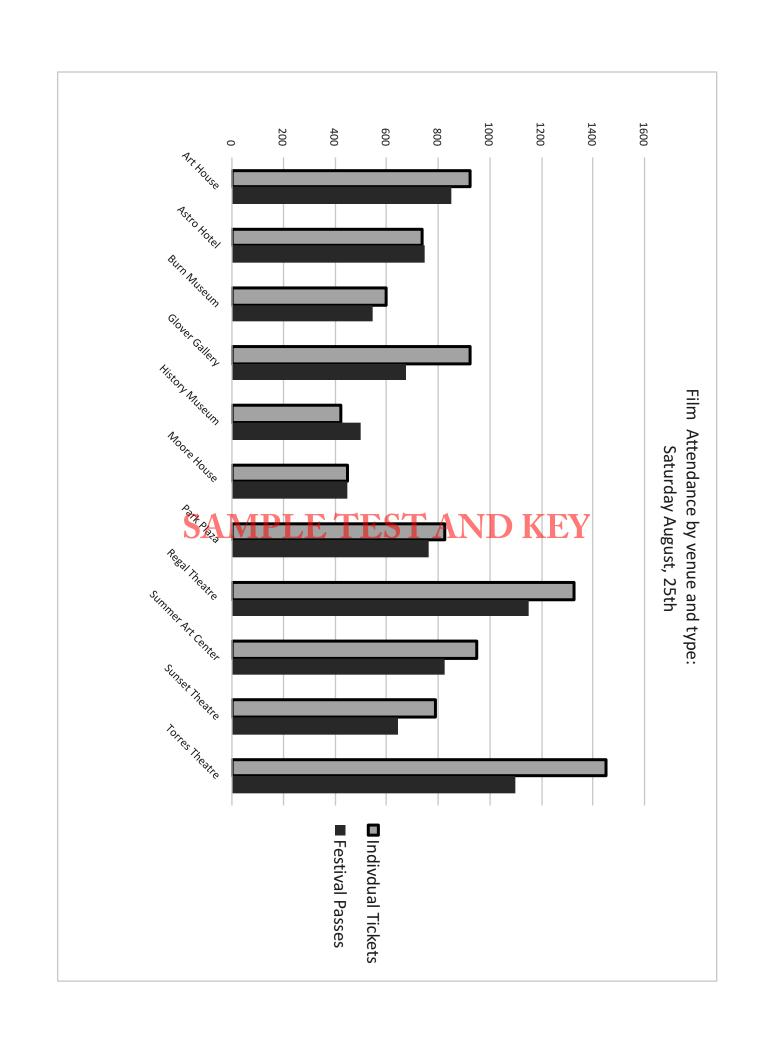
- 55. What is the population range of Townsville, Australia?
 - a. under 1,000
 - b. over 50,000
 - c. 100,000 to 500,000
 - d. over 500,000
- 56. Which is not of the invasive species found in Australia?
 - a. European rabbit
 - b. feral pig
 - c. kangaroo
 - d. sheep
- 57. What is the elevation of Jaya Peak in New Guinea?
 - a. 15,452 feet

c. 18,746 feet

b. 16,503 feet

d. 18,975 feet

- 58. How far is it from the capital of Tonga to the capital of Samoa?
 - a. about 250 miles
 - b. about 350 miles
 - c. about 450 miles
 - d. about 600 miles
- 59. Norfolk Island is a territory of what country?
 - a. Australia
 - b. Japan
 - c. Indonesia
 - d. United States
- 60. What is the region's most densely populated country?
 - a. Australia
 - b. Indonesia
 - c. Nauru
 - d. Vanuatu



Film Screenings Attendance

- 61. What do the darker bars represent?
 - a. Individual Tickets
 - b. Venue
 - c. Festival Passes
 - d. Number
- 62. How much time is represented on the graph?
 - a. 11 days
 - b. 1 day
 - c. 1600 days
 - d. 7 days
- 63. At how many venues did festival passes outpace individual tickets?
 - a. 0
 - b. 2
 - c. 4
 - d. 6
- 64. Which theatre had the lowest number of individual tickets?
 - a. Moore House
 - b. Torres Theatre AMPLE TEST AND
 - c. History Museum
 - d. Park Plaza
- 65. How many venues are represented?
 - a. 1600
 - b. 2
 - c. 10
 - d. 11
- 66. Which theatre had the highest difference between individual tickets and festival passes?
 - a. Moore House
 - b. Glover Gallev
 - c. Torres Theatre
 - d. Regal Theatre

- 67. What does the x-axis represent?
 - a. Number
 - b. Individual Tickets
 - c. Venues
 - d. Festival Passes
- 68. How many venues had fewer individual tickets than Moore House?
 - a. 0
 - b. 1
 - c. 2
 - d. 3
- 69. Which venue had the highest combined total?
 - a. Regal Theatre
 - b. Art House
 - c. Torres Theatre
 - d. Summer Art Center
- 70. How many theatres had less than 500 in both categories?

a. 11

c. 4

d. 1

TRUE/FALSE

- 71. Torres Theatre had more than twice as many individual tickets as Art House.
- 72. Regal Theatre had more individual tickets than the Burn Museum had for both categories.
- 73. The year the data is collected is indicated on the graph.
- 74. The two venues with the highest number of passes also had the highest number of individual tickets.
- 75. The graph indicates that the festival made more money on individual tickets than on the sale of festival passes.



University Interscholastic League

A+ Maps/Graphs/Charts Contest • 2018-2019 7/8 Fall/Winter District Answer Key

	26.	T	51. B	
	27.	\mathbf{F}	52. D	
	28.	\mathbf{F}	53. B	
	29.	\mathbf{F}	54. A	
	30.	T	55. C	
	31. A		56. C	
	32. B		57. B	
	33. D		58. D	
	34. D		59. A	
CANADII	35. A		60.C	
SAMPLI	36. D	251 AND N	61. C	
	37. A		62. B	
	38. D		63. B	
	39. A		64. C	
	40. C		65. D	
	41.	T	66. C	
	42.	\mathbf{F}	67. C	
	43.	\mathbf{F}	68. B	
	44.	\mathbf{F}	69. C	
	45.	T	70. D	
	46. B		71.	F
	47. A		72.	T
	48. C		73.	F
	49. A		74.	T
	50. D		75.	T
	SAMPLE	27. 28. 29. 30. 31. A 32. B 33. D 34. D 35. A SAMPLE 36. D 37. A 38. D 39. A 40. C 41. 42. 43. 44. 45. 46. B 47. A 48. C 49. A	27. F 28. F 29. F 30. T 31. A 32. B 33. D 34. D SAMPLE 36. DEST AND K 37. A 38. D 39. A 40. C 41. T 42. F 43. F 44. F 45. T 46. B 47. A 48. C 49. A	27. F 52.D 28. F 53.B 29. F 54.A 30. T 55.C 31.A 56.C 32.B 57.B 33.D 58.D 34.D 59.A SAMPLE 36.D EST AND K61.C 37.A 62.B 38.D 63.B 38.D 63.B 39.A 64.C 40.C 65.D 41. T 66.C 42. F 67.C 43. F 67.C 43. F 68.B 44. F 69.C 45. T 70.D 46.B 47.A 72. 48.C 73. 49.A 74.